

Power your outdoor lighting by solar energy

LED SOLAR SURFACE-MOUNTED LUMINAIRE (WALL)

PRODUCT INFORMATION

- Ideal solution for municipalities who seek to meet their sustainability goals.
- Compact luminaire using high-quality materials is easy to dismantle and recycle at the end of its lifetime.
- ILLUS LED SOLAR SURFACE MOUNTED Luminaire (wall) gives the customer the flexibility to choose between 2 models based on their specific need with lumen package from 250 lm to 350 lm.

BENEFITS

- Brings light to areas without access to electric grid.
- Saves energy.
- Environment friendly.

FEATURES

- High CRI>80.
- Efficacy up to 78 lm/w.
- Long life span 35,000 hrs.



AREAS OF APPLICATION



Industrial



Shopping Center



Garden





Commercial

Educational Center



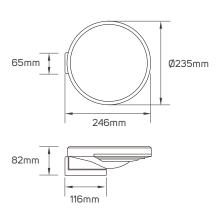
I TECHNICAL OPERATING & ELECTRICAL DATA

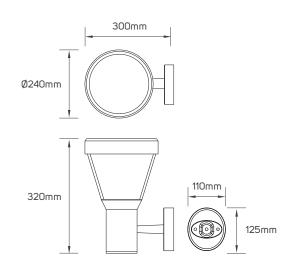
IP Rating	IP65
CRI	80
Body Color	Black
Body Material	Aluminum+PC
Voltage	5V
Mounting Type	Wall Mounted
Ambient Temperature	-20°C~40°C
Dimmable or Not	Non
Directional or Non Directional	Non Directional
Fixed or Adjustable	Fixed
Life Span	35000hrs

SPECIFICATIONS

Code No.	Model No.	Power	Lumen	CCT	Beam Angle
614214	ILS4.5WS0WML3040B01	4.5W	350lm	3000K-4000K	120°
614215	ILS4.5WSOWML3040B02	4.5W	250lm	3000K-4000K	180°

DIMENSIONS






614214 614215

ACCESSORY

Code No.	Model No.	Body Color	Body Material	Fixed or Adjustable
614217	ILS74TUBS001	black	aluminum+PC	Fixed

ACCESSORY DIMENSIONS



614217 - Tube

APPLICATION PICTURE



LED SOLAR SURFACE-MOUNTED LUMINAIRE (WALL)

BEYOND LIGHT..
TO THE LAST DETAILS!

